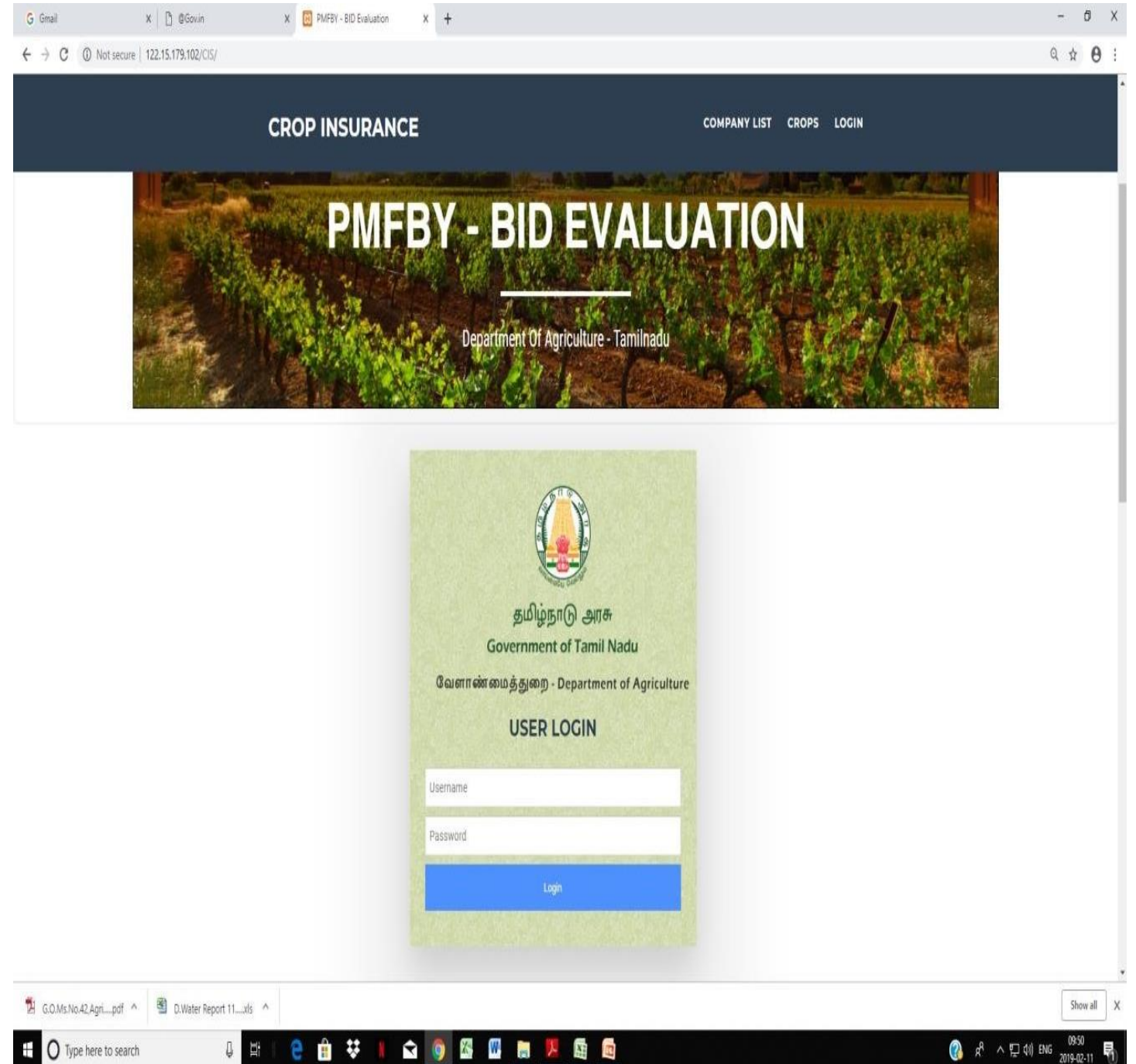


Pradhan Mantri Fasal Bima Yojana (PMFBY) - 2024-25 & 2025-26

USER MANUAL FOR e – BIDDING

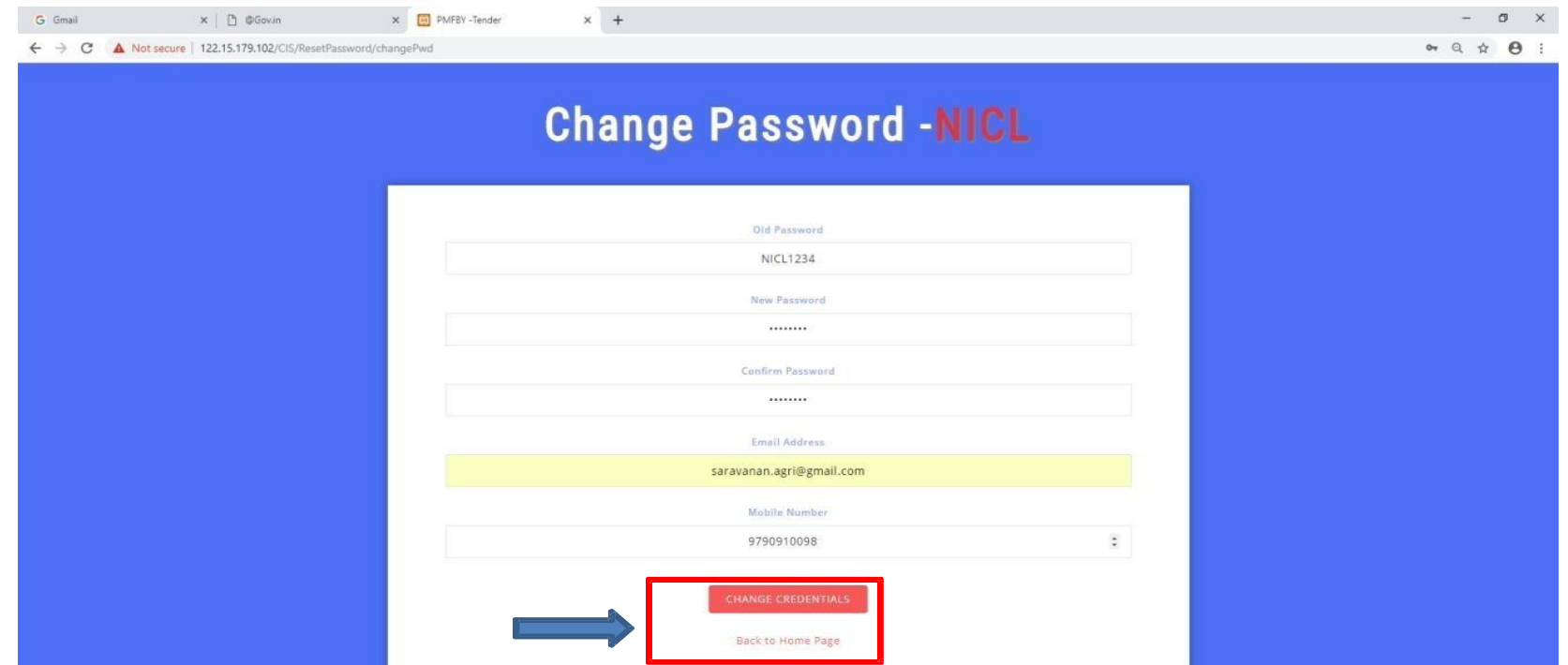
Step - 1

- Open <https://www.tnagrisnet.tn.gov.in/CIS/> in Google Chrome Browser
- Click “e- Bidding”
- The Following page will be opened as in the image after clicking “e - Bidding”
- Enter the user credentials and click login
- The company shall make a request to pmfby2022@gmail.com from their official mail id to obtain the user credentials.



Step - 2

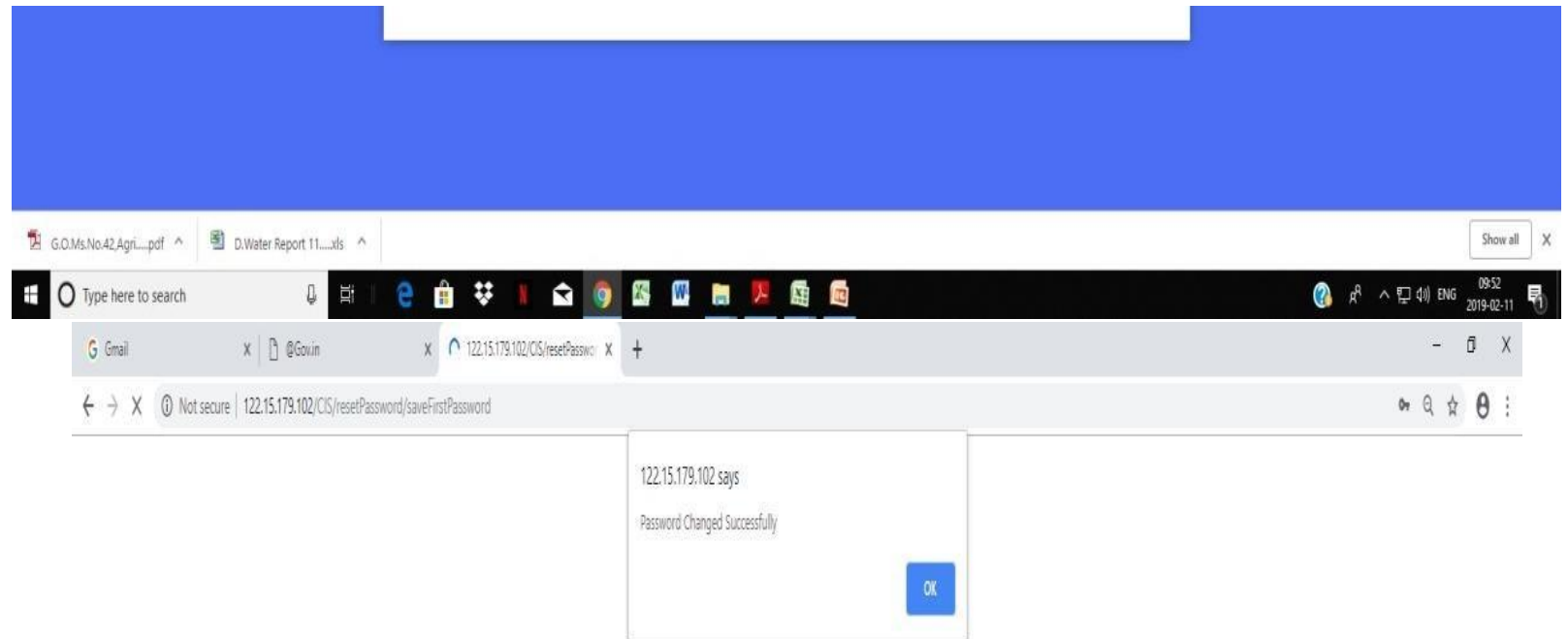
1. After logging in with the user credentials, the following screen will appear as in the image
2. The user can change the password for security reasons.
3. Care should be taken while entering the mail id and Mobile No, since further request regarding the Bidding software will be accepted only from the mail id and Mobile No provided by the user.
4. After entering all the details, Click “Change Credentials”.
5. After Clicking the “Change Credentials”, the alert will be displayed as “Password Changed successfully”



The screenshot shows a web browser window with the title "Change Password -NICL". The form contains the following fields:

- Old Password: N1CL1234
- New Password: *****
- Confirm Password: *****
- Email Address: saravanan.agri@gmail.com
- Mobile Number: 9790910098

Below the form, there are two buttons: "CHANGE CREDENTIALS" (highlighted with a red box and a blue arrow pointing to it) and "Back to Home Page".



Step -3

1. Once the password is changed, Login with the username and New Password.
2. After Logging in, the screen will be displayed as in the image

The screenshot displays the PMFBY web portal interface. The browser address bar shows the URL: https://www.tnagrisnet.tn.gov.in/CIS/home/get_cluster/1. The page header includes the PMFBY logo, the Department of Agriculture logo, and the text "AGRICULTURE INSURANCE COMPANY Welcome :AIC". A countdown timer indicates "16 days 2 hours 0 mins remaining".

Instructions for bidding companies are listed:

- 1) Bidding company has to complete the quotation for one or more cluster
- 2) All the blanks should be filled in the Acturial Premium Rate Quoted by the company column without any left out

The main heading is "CLUSTER 1" and the location is "Nagapattinam".

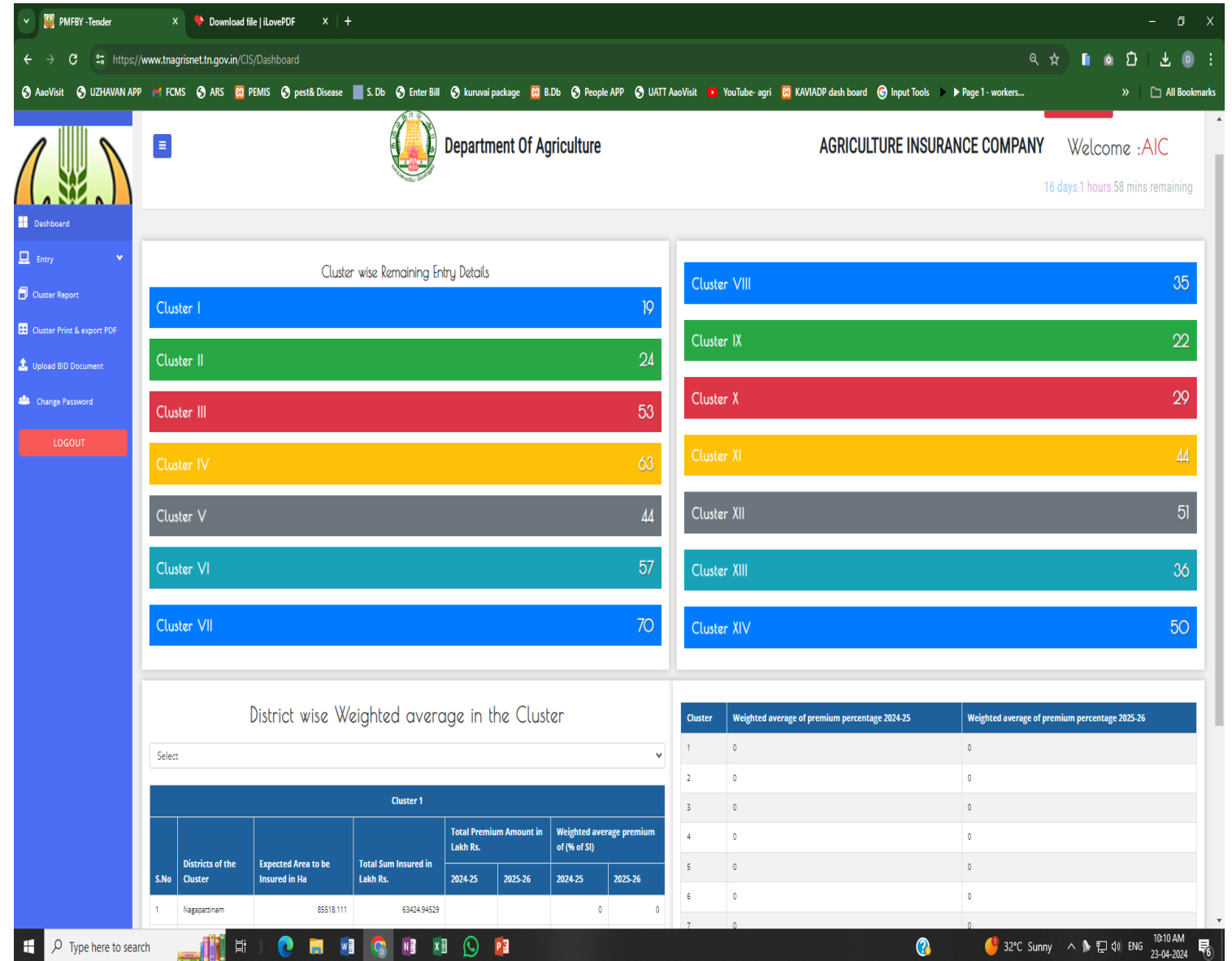
S.No	Season	Crops notified	Expected area to be insured in Ha	Sum Insured (Rs./Ha)	Total Sum Insured in Lakh Rs.	Acturial Premium Rate Quoted by the company (%)		Total Premium Amount in Lakh Rs.		Save
						2024-25	2025-26	2024-25	2025-26	
1	Kharif	Paddy I	4319	90155	3893.794	<input type="text"/>	<input type="text"/>	<input type="text"/>	<input type="text"/>	<input type="button" value="Save"/>
2	Rabi	Groundnut	709.85	72865	517.232	<input type="text"/>	<input type="text"/>	<input type="text"/>	<input type="text"/>	<input type="button" value="Save"/>
3	Rabi	Rice fallow Black Gram	781.92	14820	115.881	<input type="text"/>	<input type="text"/>	<input type="text"/>	<input type="text"/>	<input type="button" value="Save"/>
4	Rabi	Rice fallow Cotton	1102.84	47787.5268	527.02	<input type="text"/>	<input type="text"/>	<input type="text"/>	<input type="text"/>	<input type="button" value="Save"/>
5	Rabi	Gingelly	2541	34580	878.678	<input type="text"/>	<input type="text"/>	<input type="text"/>	<input type="text"/>	<input type="button" value="Save"/>
6	Rabi	Rice fallow Green Gram	14711.2	14820	2180.201	<input type="text"/>	<input type="text"/>	<input type="text"/>	<input type="text"/>	<input type="button" value="Save"/>
7	Rabi (Special)	Paddy II	61352.3	90155	55312.139	<input type="text"/>	<input type="text"/>	<input type="text"/>	<input type="text"/>	<input type="button" value="Save"/>

DASHBOARD

Step -4

The following options are provided in Dash board

- **Details of Cluster wise Remaining entries** - It will display the number of entries yet to be made by the Insurance Companies
- **District wise Weighted Average in the Cluster** - Based on the selection of Cluster from drop down, the District wise details entered will be displayed
- **Weighted Average** - Graphical representation of Cluster wise weighted average based on selection of cluster
- **Weighted average of premium percentage** - Cluster wise weighted average for three years will be displayed



Step -5

- Click“ Entry “ for entering the cluster wise Acturial Premium rate.
- After clicking “Entry”, the Cluster will be displayed below the entry button as in the image
- Click the cluster for which the APR should be entered

PMFBY -Tender

Download file | iLovePDF

https://www.tnagrisnet.tn.gov.in/CIS/home/get_cluster/1

AaoVisit UZHAVAN APP FCMS ARS PEMIS pest& Disease S. Db Enter Bill kuruvai package B.Db People APP UATT AaoVisit YouTube- agri KAVIADP dash board Input Tools Page 1 - workers...

PMFBY

Department Of Agriculture

AGRICULTURE INSURANCE COMPANY Welcome :AIC

16 days 2 hours 0 mins remaining

1) Bidding company has to complete the quotation for one or more cluster
2) All the blanks should be filled in the Acturial Premium Rate Quoted by the company column without any left out

CLUSTER 1

Nagapattinam

S.No	Season	Crops notified	Expected area to be insured in Ha	Sum Insured (Rs./Ha)	Total Sum Insured in Lakh Rs.	Acturial Premium Rate Quoted by the company (%)		Total Premium Amount in Lakh Rs.		Save
						2024-25	2025-26	2024-25	2025-26	
1	Kharif	Paddy I	4319	90155	3893.794					Save
2	Rabi	Groundnut	709.85	72865	517.232					Save
3	Rabi	Rice fallow Black Gram	781.92	14820	115.881					Save
4	Rabi	Rice fallow Cotton	1102.84	47787.5268	527.02					Save
5	Rabi	Gingelly	2541	34580	878.678					Save
6	Rabi	Rice fallow Green Gram	14711.2	14820	2180.201					Save
7	Rabi (Special	Paddy II	61352.3	90155	55312.139					Save

LOGOUT

Type here to search

32°C Sunny 10:08 AM 23-04-2024

Step -5

- After selecting the cluster, the screen will be displayed as in the image
- The **District wise and Crop wise Area Insured, Scale of Finance and Expected Total sum insured** will be displayed.
- **The user has to enter the APR alonefor two years.**
- Based on the entered APR, the **Total Premium Amount will be auto calculated.**
- After entering the APR for two years for a particular crop, Click **“Save”** button for saving the entered APR.
- **It is mandatory for the IC to quote APR for all the district – crop combinations in a Cluster.**

PMFBY

Department Of Agriculture

AGRICULTURE INSURANCE COMPANY Welcome :AIC

16 days 2 hours 0 mins remaining

1) Bidding company has to complete the quotation for one or more cluster
2) All the blanks should be filled in the Acturial Premium Rate Quoted by the company column without any left out

CLUSTER 1

Nagapattinam

S.No	Season	Crops notified	Expected area to be insured in Ha	Sum Insured (Rs./Ha)	Total Sum Insured in Lakh Rs.	Acturial Premium Rate Quoted by the company (%)		Total Premium Amount in Lakh Rs.		Save
						2024-25	2025-26	2024-25	2025-26	
1	Kharif	Paddy I	4319	90155	3893.794					Save
2	Rabi	Groundnut	709.85	72865	517.232					Save
3	Rabi	Rice fallow Black Gram	781.92	14820	115.881					Save
4	Rabi	Rice fallow Cotton	1102.84	47787.5268	527.02					Save
5	Rabi	Gingelly	2541	34580	878.678					Save
6	Rabi	Rice fallow Green Gram	14711.2	14820	2180.201					Save
7	Rabi (Special)	Paddy II	61352.3	90155	55312.139					Save

Step 6

The user can verify the APR entered for all clusters by Clicking **“Download Document Verification”** in Cluster Report.

For **revision of APR**, click **Entry** and follow the steps as in previous page

The screenshot displays a web browser window with multiple tabs. The active tab shows a web application titled "Cluster Report". The URL is 122.15.179.102/CIS/home/get_cluster_report. The application has a blue sidebar with navigation options: Entry, Cluster Report, Cluster Print & export PDF, Upload BID Document, and Change Password. A red "LOGOUT" button is at the bottom of the sidebar. The main content area shows the "Thiruvarur Cluster :1" report. A red button "Download Document for verification" is in the top right. Below the title is a table with 12 columns: S.No, Season, Crops notified, Expected area to be insured in Ha, Latest District Level Scale of Finance (Rs./Ha), Total Sum Insured in Lakh Rs., and Acturial Premium Rate Quoted by the company % (with sub-columns for 2020-21, 2021-22, 2022-23), and Total Premium Amount in Lakh Rs. (with sub-columns for 2020-21, 2021-22, 2022-23). The table contains 10 rows of data for various crops and seasons.

S.No	Season	Crops notified	Expected area to be insured in Ha	Latest District Level Scale of Finance (Rs./Ha)	Total Sum Insured in Lakh Rs.	Acturial Premium Rate Quoted by the company %			Total Premium Amount in Lakh Rs.		
						2020-21	2021-22	2022-23	2020-21	2021-22	2022-23
1	Kharif	Paddy I	7944	80399	6386.9	0	10	10	0	638.69	638.69
2	Kharif	Black Gram	17	40879	6.94943	0	10	10	0	0.6774	0.6774
3	Kharif	Groundnut	25	62985	15.7462	0	10	10	0	1.5746	1.5746
4	Kharif	Banana	0.8	157092	1.25674	0	10	10	0	0.1257	0.1257
5	Rabi	Paddy II	167930	80399	135014	10	10	10	13501.4	13501.4	13501.4
6	Rabi	Paddy III	172	80399	138.286	10	10	10	13.8093	13.8093	13.8093
7	Rabi	Rice fallow Black Gram	1923	38261	735.759	10	10	10	73.5671	73.5671	73.5671
8	Rabi	Rice fallow Green Gram	14025	40879	5733.28	10	10	10	573.326	573.326	573.326
9	Rabi	Groundnut	4	62985	2.5194	10	10	10	0.2815	0.2815	0.2815
10	Rabi	Gingelly	95	31616	30.0352	10	10	10	3.0127	3.0127	3.0127

Step - 7

Cluster Print & Export PDF

This option has been provided to download the **BID DOCUMENT**

This option will be enabled only, when APR is quoted for all District - crop combinations in the cluster.

PMFBY

Department Of Agriculture

Welcome :ICICI

Cluster Report

Download Document for verification

Krishnagiri Cluster :1

S.No	Season	Crops notified	Expected area to be insured in Ha	Latest District Level Scale of Finance (Rs./Ha)	Total Sum Insured in Lakh Rs.	Actural Premium Rate Quoted by the company %			Total Premium Amount in Lakh Rs.		
						2019-20	2020-21	2021-22	2019-20	2020-21	2021-22
1	Kharif	Paddy I	891.621	71383	636.466	12	25	23	76.376	159.117	146.387
2	Kharif	Maize I	383.369	43719	167.605	41	21	23	68.718	35.197	38.549
3	Kharif	Ragi	477.253	24576.5	117.292	12	21	14	14.075	24.631	16.421
4	Kharif	Cholan	3.8532	32851	1.26581	14	12	21	0.177	0.152	0.266
5	Kharif	Red Gram	1456.36	35321	514.401	4	5	6	20.576	25.72	30.864
6	Kharif	Black Gram	43.9166	35321	15.5118	2	1	3	0.31	0.155	0.465
7	Kharif	Green Gram	16.8701	35321	5.95869	1	1	1	0.06	0.06	0.06
8	Kharif	Cowpea	38.4579	35321	13.5837	14	12	41	1.902	1.63	5.569
9	Kharif	Groundnut	2207.36	51870	1144.96	14	12	15	160.294	137.395	171.744

Step 7-1

- Quoted APR page will be displayed with the **unique File number**.
- At the bottom of the page, a **tick box** has been provided to **confirm that the APR** quoted by the IC was verified and found to be correct.
- After clicking the Tick box, the user has to click “**Freeze & Print**” to print and upload the signed document.
- Once the tick box is selected and Freeze & Print Button is clicked, the user cannot edit the APR rates as the Entry screen will be freezed.**

PMFBY - Tamil Nadu
Tender for 2020-21, 2021-22 & 2022-23
Quoting of Premium Rates (as % of Sum Insured (SI) upto 2 decimals)

Company Name : AIC

25-Aug-2020 15:17:45

File Number :2378

Salem Cluster :I

S.No	Season	Crops notified	Expected area to be insured in Ha	Latest District Level Scale of Finance (Rs./Ha)	Total Sum Insured in Lakh Rs.	Premium Rate Quoted by the company %			Total Premium Amount in Lakh Rs.		
						2020-21	2021-22	2022-23	2010-21	2021-22	2022-23
1	Kharif	Paddy I	69	81387	56.157	0	10	11	0	5.5929	6.15219
2	Kharif	Cholam	1906	19637	374.281	0	10	10	0	37.4374	37.4374
3	Kharif	Cumbu	80	21736	17.3888	0	10	10	0	1.7389	1.7389
4	Kharif	Ragi	48	21860	10.4928	0	10	10	0	1.0576	1.0576
5	Kharif	Maize I	142	37297	52.9617	0	10	10	0	5.2943	5.2943
6	Kharif	Black Gram	28	31641	8.85948	0	10	11	0	0.8859	0.97449
7	Kharif	Green Gram	577	31641	182.569	0	10	10	0	18.26	18.26
8	Kharif	Groundnut	962	47054	452.659	0	10	10	0	45.2857	45.2857
9	Kharif	Gingelly	90	19390	17.451	0	10	10	0	1.7451	1.7451
10	Kharif	Cowpea	785	31641	248.382	0	10	10	0	24.8268	24.8268
11	Kharif	Samai	149	19513	29.0744	0	10	10	0	2.9164	2.9164
12	Kharif	Red Gram	129	31641	40.8169	0	10	10	0	4.0811	4.0811
13	Kharif	Banana	115.36	159562	184.071	0	10	10	0	18.4071	18.4071

Weighted average of premium percentage

Cluster	2019-20	2020-21	2021-22
1	17.278	24.769	10.717
2	11.393	12.669	10.128
3	12.665	14.87	15.872
4	13.612	14.893	15.854
5	14.678	15.752	15.996
6	17.616	24.407	31.929

☐ All the quoted premium rates have been verified and found to be correct
(Once it is confirmed , values can't be revised).

Freeze & Print

Auhorized signatory of the Company

Step 7- 2

- **In case of any missing entries,** the alert message will appear as in the image, when the user clicks **“Cluster Print and Export PDF”**
- Click **“ Back to Entry Page”** and make entries in the missed columns and follow step – 5 to proceed further.



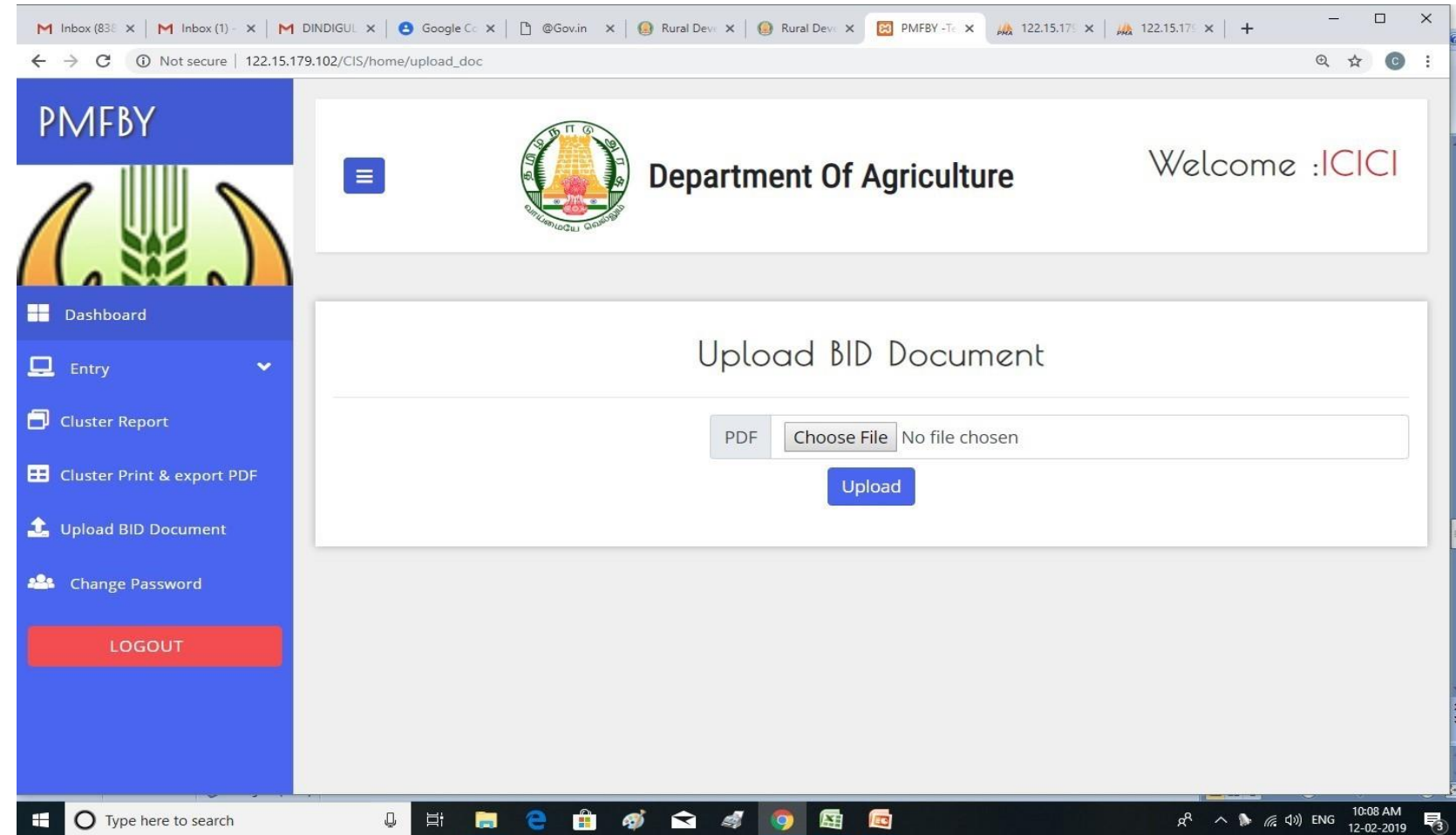
Some of the Acturial Premium rate columns are unfilled / not quotted. Please quote APR for all Crops of all clusters

[Back to Entry_page](#)



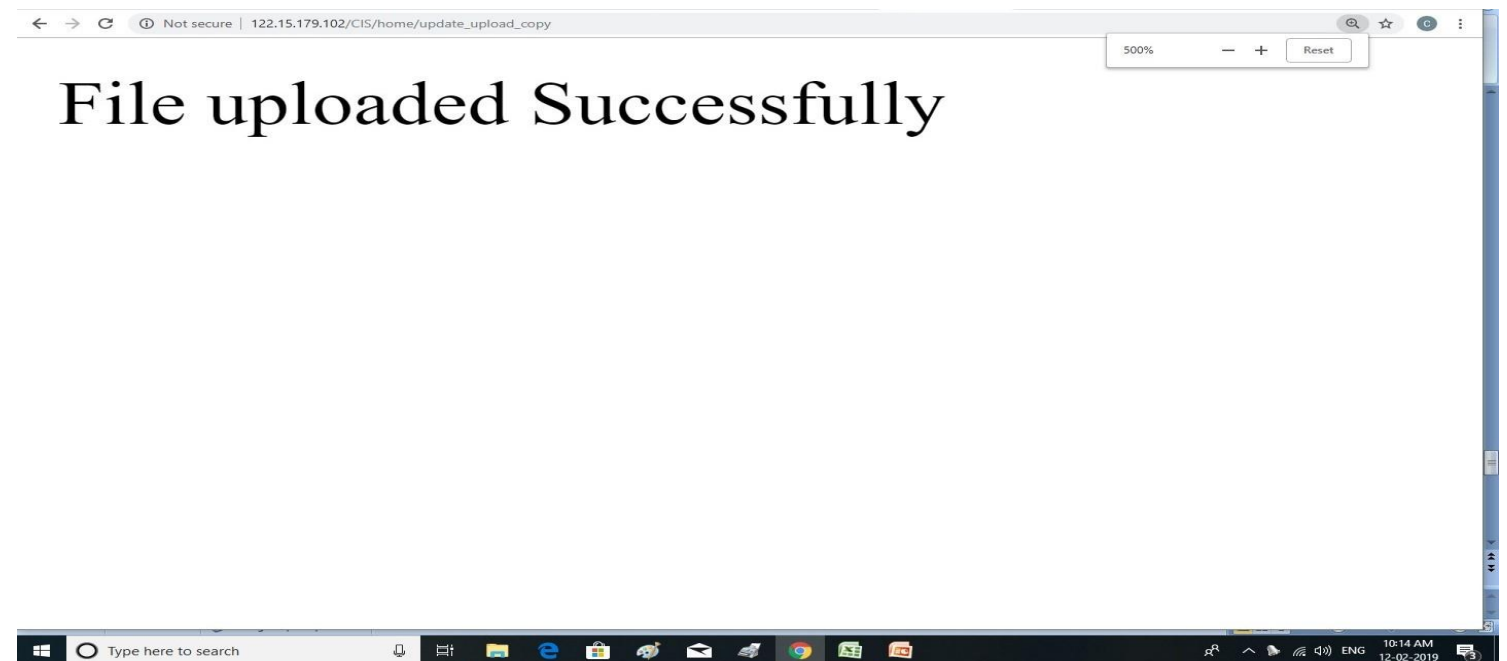
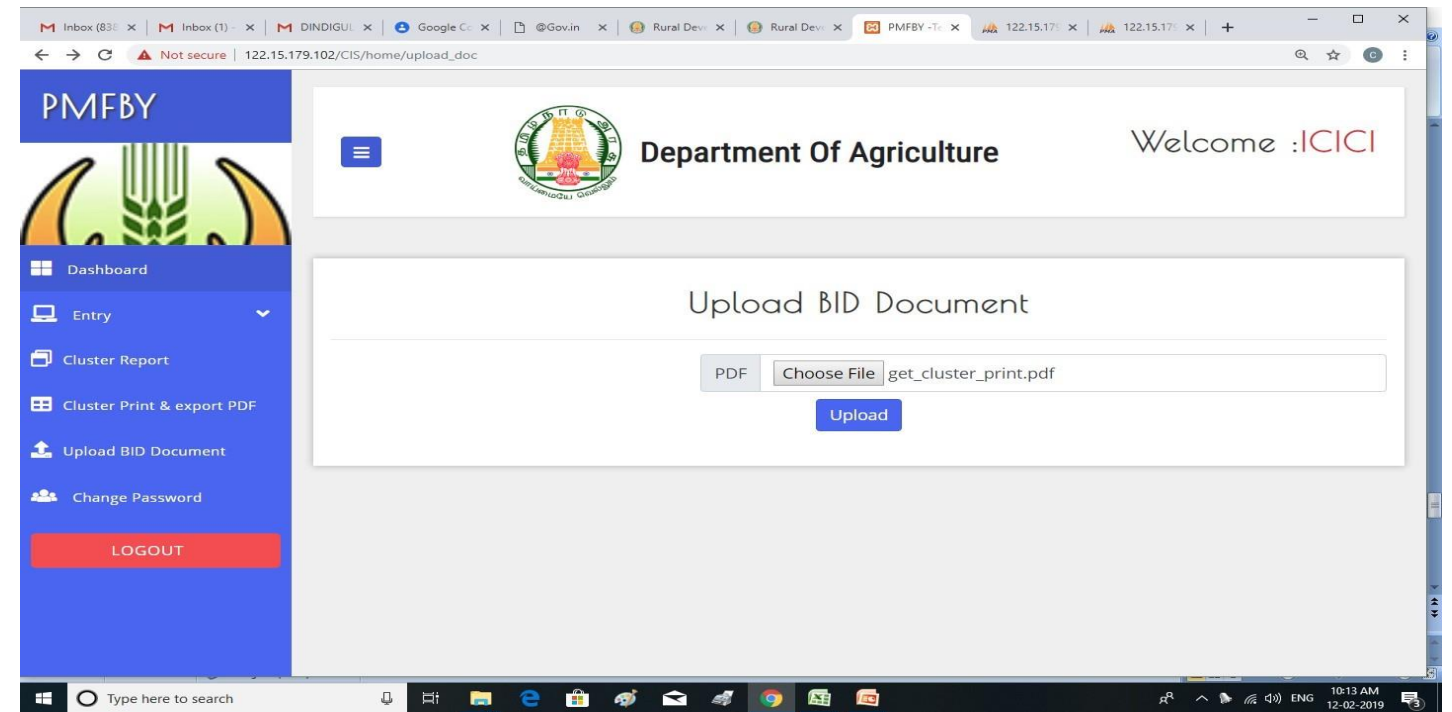
Step - 8

- Upload the signed copy of the BID document in **“Upload BID Document”** option
- The upload option will be enabled, only when the **user prints the freezed document in Cluster Print & Export PDF option.**



Step –8

- The Printed copy with the auto generated File number **should be signed by the Authorised Signatory of the Company.**
- The signed copy should be scanned and converted into single PDF file.
- **Click Choose file** option and upload the scanned PDF file (with auto generated file number).
- A message will be displayed as **“File Uploaded Successfully”**.
- **Once uploaded, the upload option will be freezed and further changes can't be done.**



Step – 8.2

- If the BID DOCUMENT is not downloaded , the error message will be displayed as in the image.
- The user shall follow Step – 7. 1 to proceed further.

